Appendix G Air Quality Monitoring Results

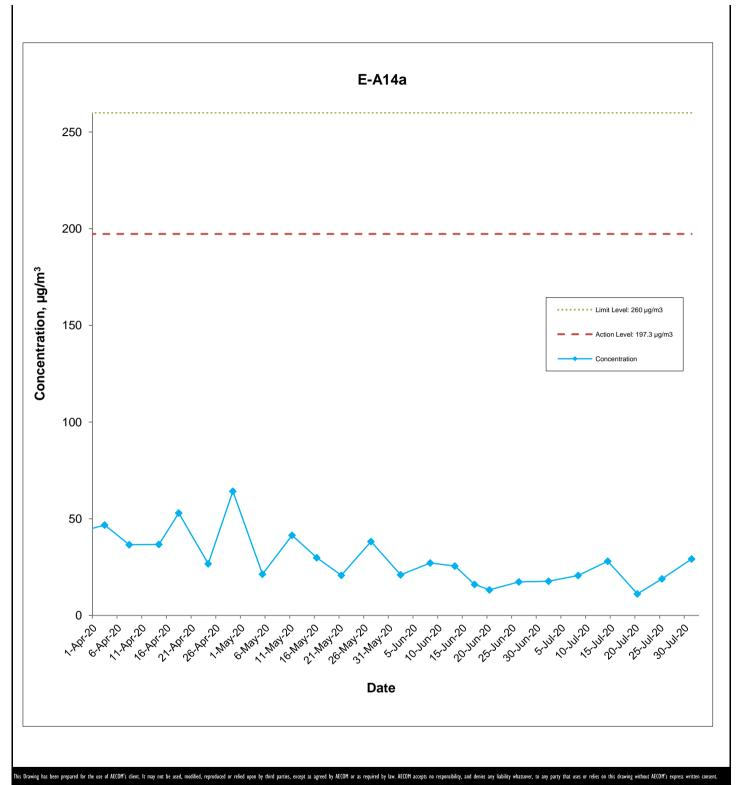
24-hour TSP Monitoring Results at Station E-A14a (Block B, Merit Industrial Centre)

,	Weather	Air	Atmospheric	Flow R	ate (m³/min.)	Av. flow	Total vol.	Filter W	eight (g)	Particulate	Elapse	e Time	Sampling	Conc.
Date	Condition	Temp. (°C)	Pressure (hPa)	Initial	Final	(m³/min)	(m ³)	Initial	Final	weight(g)	Initial	Final	Time(hrs.)	(µg/m³)
2-Jul-20	Cloudy	30.2	1005.1	1.33	1.33	1.33	1916.6	2.8276	2.8615	0.0339	9858.33	9882.33	24.00	17.7
8-Jul-20	Fine	30.0	1007.1	1.33	1.33	1.33	1916.6	2.8058	2.8454	0.0396	9882.33	9906.33	24.00	20.7
14-Jul-20	Sunny	30.6	1006.5	1.33	1.33	1.33	1916.6	2.8951	2.9488	0.0537	9906.33	9930.33	24.00	28.0
20-Jul-20	Sunny	29.9	1009.5	1.33	1.33	1.33	1916.6	2.8529	2.8743	0.0214	9930.33	9954.33	24.00	11.2
25-Jul-20	Sunny	30.7	1007.3	1.33	1.33	1.33	1916.6	2.6551	2.6914	0.0363	9954.33	9978.33	24.00	18.9
31-Jul-20	Cloudy	27.9	1004.2	1.33	1.33	1.33	1916.6	2.6782	2.7342	0.0560	9978.33	10002.33	24.00	29.2
													Average	20.9
													Minimum	11.2
													Maximum	29.2

Appendix G Air Quality Monitoring Results

1-hour TSP Monitoring Results at Station E-A14a (Block B, Merit Industrial Centre)

	Start		1st Hour	2nd Hour	3rd Hour
	Time	Weather	Conc.	Conc.	Conc.
Date	(hh:mm)	Condition	(µg/m³)	(µg/m³)	(µg/m³)
2-Jul-20	10:00	Cloudy	60.3	60.8	61.2
8-Jul-20	10:15	Fine	61.1	62.0	58.8
14-Jul-20	14:00	Sunny	62.8	63.4	61.9
20-Jul-20	13:30	Sunny	59.5	58.7	61.1
25-Jul-20	13:45	Sunny	62.6	60.7	62.9
31-Jul-20	9:05	Cloudy	59.7	59.9	60.3
	-			Average	61.0
				Min	58.7
				Max	63.4

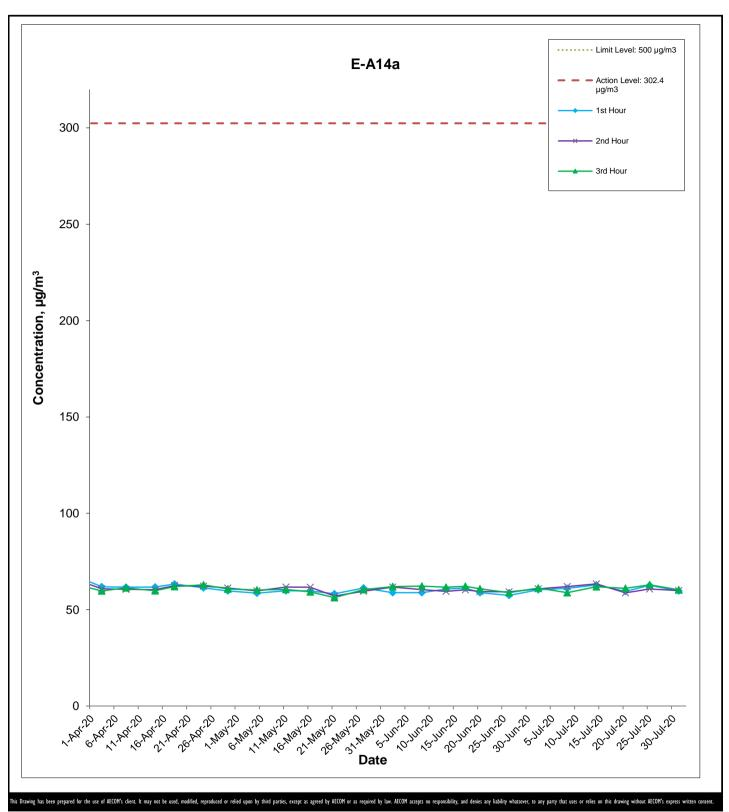


Central Kowloon Route - Kai Tak West (Contract No. HY/2014/07)



Graphical Presentation of Impact 24-hour TSP Monitoring Results

Date: August 2020 Appendix G



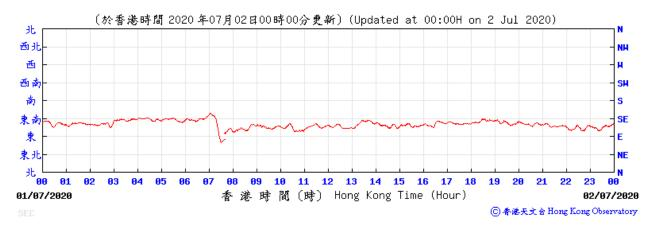
Central Kowloon Route - Kai Tak West (Contract No. HY/2014/07)

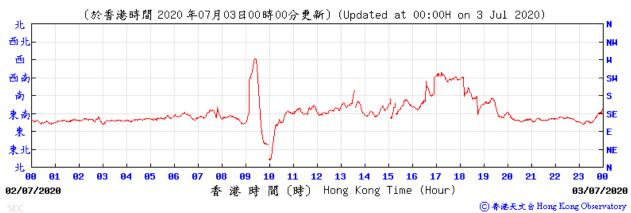


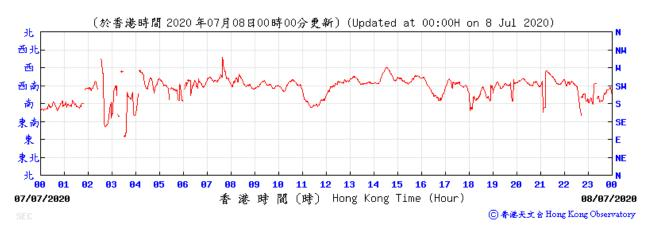
Graphical Presentation of Impact 1-hour TSP Monitoring Results

Date: August 2020 Appendix G

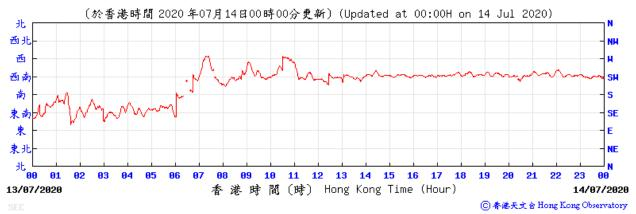
Data of Wind Direction Extracted from Kai Tak Wind Station of the Hong Kong Observatory

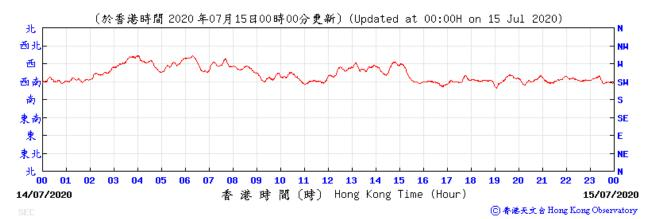




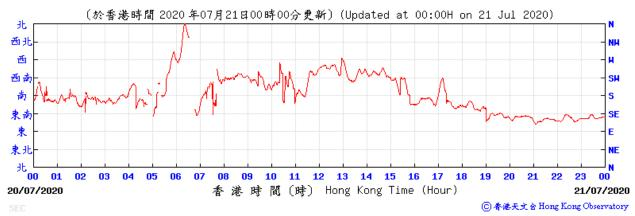


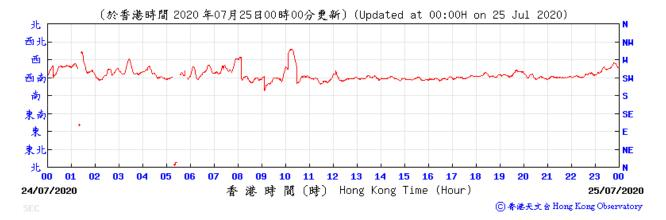




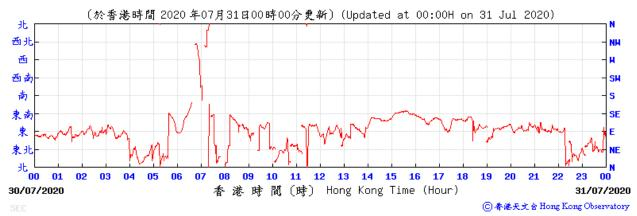


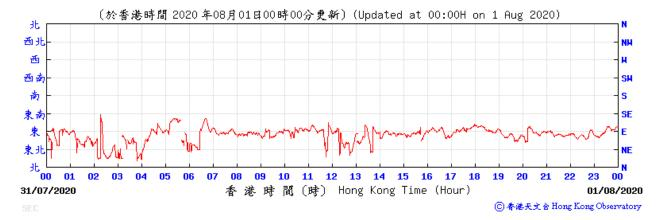












Data of Wind Speed Extracted from Kai Tak Wind Station of the Hong Kong Observatory

